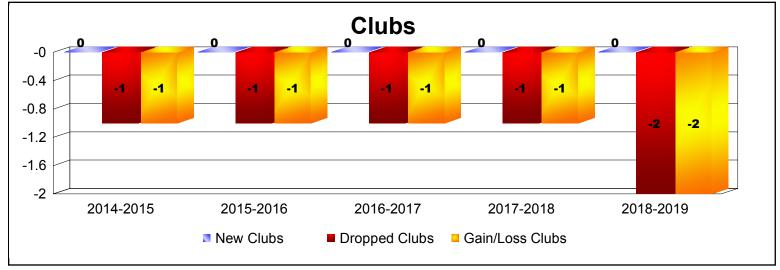
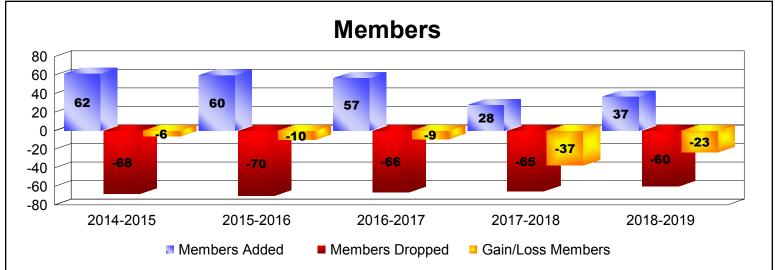
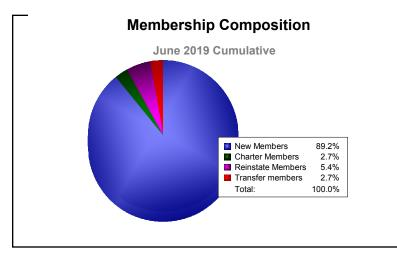
District 28 U

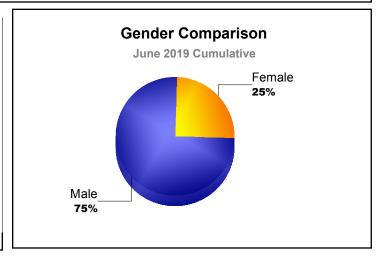
As of June 2019 Cumulative

Year	New Clubs	Dropped Clubs	Gain/ Loss Clubs	New Members	Charter Members	Reinstate Members	Transfer Members	Total Member Added	Total Members Dropped	Gain/ Loss Members
2014-2015	0	-1	-1	58	0	3	1	62	-68	-6
2015-2016	0	-1	-1	54	0	2	4	60	-70	-10
2016-2017	0	-1	-1	56	0	0	1	57	-66	-9
2017-2018	0	-1	-1	24	0	3	1	28	-65	-37
2018-2019	0	-2	-2	33	1	2	1	37	-60	-23
Average	0	-1	-1	45	0	2	2	49	-66	-17









MBR0065 Page 1 of 1 10/3/2019 3:11:25PM